# TMW Immobilien Weltfonds Open-ended public real estate fund

## Fact Sheet as of June 30, 2014 p (=private) class

According to paragraph 38 section 1 of the German Investment Act in connection with paragraph 16 section 1 of the General Terms & Conditions, TMW Pramerica Property Investment GmbH has terminated the management of TMW Immobilien Weltfonds to take effect on May 31s, 2014. TMW Immobilien Weltfonds is therefore currently in liquidation. As of June 1s the TMW Immobilien Weltfonds hat been transferred to the CACEIS Bank Deutschland GmbH.

CACEIS Bank Deutschland GmbH
c/o TMW Pramerica Property Investment GmbH
Wittelsbacherplatz 1, 80333 Munich, Germany
Fon: + 49 89 286 45-198, Fax: + 49 89 286 45-150
E-mail: vertrieb@weltfonds.de; Internet: www.weltfonds.de
Publication unit price: F.A.Z., Handelsblatt, Welt, Financial Times

#### **Fund Data**

WKN (German security identification number):  A0DJ32 ISIN:  DE 000A0DJ32 8	utschland GmbH lic real estate fund  3 lic real estate fund, which invests worldwide according to the
Fund type:         Open-ended pub           WKN (German security identification number):         A0DJ32           ISIN:         DE 000A0DJ32 8	lic real estate fund  B lic real estate fund, which invests worldwide according to the
WKN (German security identification number):  A0DJ32 ISIN:  DE 000A0DJ32 8	B lic real estate fund, which invests worldwide according to the
ISIN: DE 000A0DJ32 8	lic real estate fund, which invests worldwide according to the
52 0007 105002	lic real estate fund, which invests worldwide according to the
	9
	diversification and is considering ecological, economical and
Fund currency: Euro	
Fund launched on: June 1st, 2005	
Term: Unlimited <sup>2</sup>	
<b>Financial year:</b> From October 1st	to September 30 <sup>th</sup>
Dividend distributions: In principle bi-ye	early, in the past in January and July
Taxable portion of the distribution on July 9th, 2014 of 5.00 EUR 0.2782 EUR for continuous 0.2782 EUR for continuous 2014 of 5.00 EUR	one share in private property
in regards to interest, other revenues, foreign dividends, rental income,	
capital gains (§ 5 par. 1 No. 1 d) aa) InvStG):	
Total Expense Ratio (TER) <sup>3</sup> : 1.1%	
Fund fees 4:	
<b>Annual asset management fee:</b> Up to 1.5% p. a.	(currently: 1% p.a.) of the average net asset value of the fund
·	of the net asset value of the fund at the end of the financial rmance of the TMW Immobilien Weltfonds exceeds 6% BVI method
expenses (constr	purchase price or up to 2% of the building/conversion ruction and construction soft costs, in project developments ty purchase price)
Depository bank fee:         Up to 0.025% p. at least 45,000 E	a. of the net asset value of the fund plus VAT, EUR plus VAT

#### Portfolio Information as of: June 30, 2014

Total property assets (including investments in real estate companies):	231,340,000 EUR
Total bank loans:	22,500,000 EUR
Loan to value ratio (based on fair market values):	9.7 %
Investment ratio (gross asset value to net asset value ratio):	106.2 %
Occupancy as of May 31 <sup>7</sup> , 2014:	94.3 %

- 1) In view of the liquidation of the separate asset no new investments will be done
- 2) Separate asset is in liquidation
- 3) The TER is calculated by dividing the total costs of the fund by the fund's average net asset value within the financial year and is denoted as a percentage as of September 30°, 2013. Total costs include asset management fees, depository bank fees and other expenses pursuant to § 13 par. 5 BVB and exclude transaction costs.
- 4) Fees to be paid by the Fund to the investment company and to the depository bank.

The information in this fact sheet was compiled diligently and to the best of our knowledge. However, no liability is accepted for errors or omissions. The official sales prospectus and the annual report are the only legally binding documents for the purchase of fund units.

The performance was calculated based on the repurchase price and the re-investment of distributions. Previous performance is no guarantee for future performance. All calculations were done in Euros. Please note this brochure is only for advertising purposes.

SUBSCRIPTION FOR EUROPEAN RESIDENTS ONLY



### **TMW Immobilien Weltfonds**

#### Assets of the TMW Immobilien Weltfonds as of: June 30, 2014

Totals in this table are displayed in Euros 000's	Total	Total
	International	
Properties (residential, commercial, mixed-use properties):	177,990	177,990
Properties under construction:	0	0
Undeveloped land:	0	0
Investments in real estate companies:	4,075	4,075
deposits:		180,607
Less funds tied up:		<b>– 154,375</b>
= Liquidity, liquidity ratio: 7.30%		26,232
Other assets:		31,120
Net asset value of the fund at the end of the reporting period:		359,338

#### **Issue Price and Repurchase Price** as of: June 30, 2014

Issue price:	24.98 EUR
Unit value/repurchase price:	23.79 EUR
Unit profits:	- 38.77 %
Real estate profits:	- 56.38 %
Interim profits:	0.01 EUR
Net asset value of the fund:	359,337,541.49 EUR
Shares issued:	15,106,111 units

#### **Performance (BVI method)**

Since launch of fund on June 1st, 2005:		- 37.8 %
Since liquidation on May 31st, 2011:		- 48.1 %
12 months	(06/30/2013-06/30/2014):	<b>– 21.9 %</b>
6 months	(12/31/2013 – 06/30/2014):	- 11.6 %
3 months	(03/31/2014 – 06/30/2014):	- 8,9 %
1 month	(05/61/2014 – 06/30/2014):	- 0,8 %
Current calendar year	(12/31/2013-06/30/2014):	<b>- 11.6 %</b>

#### Dispositions since dissolution decision on May $31^{\text{st}}$ , 2011

Property		Closing	Sales price	Transaction costs	Revenues	Last appraised value
L'Avancée A, Paris	(in m EUR)	10/2011	19.65	1.32	18.33	17.56
112 Street, Edmonton	(in m CAD)	10/2011	49.25	4.52	44.73	46.45
Felix de Amesti, Chile	(in m UF)	02/2012	2.14	0.22	1.92	1.80
85 Fleet Street, Great Britain	(in m GBP)	04/2012	70.00	3.37	66.63	68.09
Orbital Sciences Campus, USA	(in m USD)	11/2012	85.60	* 0.67	84.93	90.50
L'Avancée A, Paris	(in m EUR)	12/2012	15.18	** 0.27	14.91	15.75
Colonos Plaza, Buenos Aires	(in m USD)	12/2012	40.30	*** 0.34	39.96	64.24
Jingumae, Japan	(in bn JPY)	01/2013	1.45	0.04	1.41	1.61
Rolling Acres Plaza, USA	(in m USD)	04/2013	31.79	0.69	31.10	30.60
Arte Fabrik, Germany	(in m EUR)	05/2013	39.66	0.46	39.20	41.00
Karlstraße, Germany	(in m EUR)	06/2013	45.20	0.80	44.40	43.30
Tour Vista, France	(in m EUR)	07/2013	87.00	0.55	86.45	98.50
Emerald, Finnland	(in m EUR)	08/2013	12.00	0.53	11.47	25.21
Raben Logistic Portfolio, Poland	(in m EUR)	09/2013	23.35	**** 2.78	20.57	28.80
Yamashia-cho, Japan	(in bn JPY)	09/2013	3.80	0.11	3.69	4.65
Hotel am Hofgarten, Germany	(in m EUR)	11/2013	35.92	0.56	35.36	36.72
Espace & Explorer, Portugal	(in m EUR)	12/2013	26.92	0.42	26.50	29.33
Sumatrakontor, Germany	(in m EUR)	05/2014	106.00	1.39	104.61	120.98
Kromme Schaft, Netherlands	(in m EUR)	05/2014	15.70	0.27	15.43	23.99



<sup>\*</sup> not included are prepayment penalties of 13 mill. USD for the current loans as well as non-amortized costs for the extension of the rental

<sup>\*\*\*</sup> additional transactions costs of 570,000 USD have already been deducted from the sales price.

\*\*\*\* including prepayment penalties of ca. 2 mill. EUR

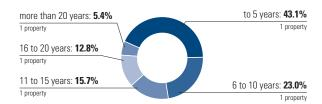
## TMW Immobilien Weltfonds as of May 31st, 20141

#### **Country Allocation of Fund Properties**

	Fair Market value in % of all properties	Fair Market value in EUR thousand	Number of properties
France	43.1	99,630	1
Netherlands	33.9	78,360	3
Italy	23.0	53,350	1

#### **Commercial Age Structure of Fund Properties**

including investments in real estate companies (based on fair market values)



#### **Sector Allocation of Fund Properties**

including investments in real estate companies (based on annual net rental income)



#### **Asset Size of Fund Properties**

including investments in real estate companies (based on fair market values)





<sup>1)</sup> Charts are updated on a three-month basis. Investments in real estate companies are included based on the pro rata share held by the Fund.
2) Total credit volume 22.500 M EUR per above mentionned date.

<sup>3)</sup> not 100% due to rounding difference

### TMW Immobilien Weltfonds as of May 31st, 20141

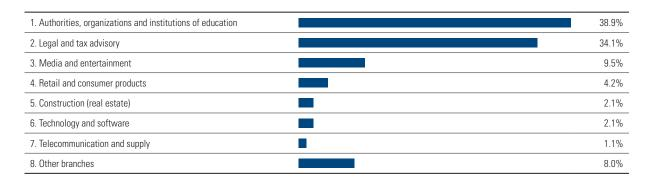
#### Vacancy overview of the TMW Immobilien Weltfonds properties

(Based on annual gross rental income ;in%; fully leased properties are not included in this overview)

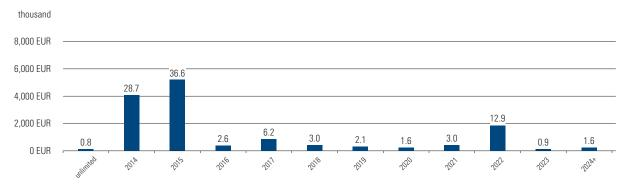
Property Name	Vacancy rate property	Vacancy rate of total Weltfonds vacancy
Crystal Tower	1.6	0.5
Koningshof	54.9	4.6
Centro Meridiana	1.9	0.6
Total Weltfonds Vacancy		5.7

#### Industry structure of the top three tnants<sup>2</sup> of all TMW Immobilien Weltfonds properties

in %



## Roll-over-schedule (based on annual net rental income) Occupancy: 94.3% $^3$



#### **Information concerning repayments**

In the course of the liquidation of the TMW Immobilien Weltfonds, beginning in January 2012 the investors will receive semi-annual repayment installments of any sales proceed amounts over and above amounts required for operating expenses, reimbursements of loans, guarantees or such other expenses which the Fund has to hear

Please visit our website www.weltfonds.de for any further information.



<sup>1)</sup> Charts are generally updated on a three-month basis. Investments in real estate companies are included based on the pro rata share held by the Fund

<sup>2)</sup> The rental income of the top three tenants (per property) corresponds to 78.0% of the annual net rental income of the TMW Immobilien Weltfonds.

Based on annual gross rental income.