TMW Immobilien Weltfonds Open-ended public real estate fund

Fact Sheet as of March 31st, 2014 p (=private) class

According to paragraph 38 section 1 of the German Investment Act in connection with paragraph 16 section 1 of the General Terms & Conditions, TMW Pramerica Property Investment GmbH has terminated the management of TMW Immobilien Weltfonds to take effect on May 31st, 2014. TMW Immobilien Weltfonds is therefore currently in liquidation.

TMW Pramerica Property Investment GmbH Wittelsbacherplatz 1, 80333 Munich, Germany Fon: + 49 89 286 45-198, Fax: + 49 89 286 45-150

E-mail: vertrieb@weltfonds.de Internet: www.weltfonds.de

Publication unit price: F.A.Z., Handelsblatt, Welt, Financial Times

TMW Pramerica Property Investment GmbH is currently in transition to the requirements of the Capital Investment Act (Kapitalanlagegesetzbuch), which entered into force on 22 July 2013 and replaced the Investment Act (Investmentgesetz) and its ordinances. Citations of articles of the Investment Act in this agreement are always to be read in connection with the specifications of sections 343et.seqq. of the Capital Investment Act.

Fund Data

TMW Pramerica Property Investment GmbH fund type: Open-ended public real estate fund NKN (German security identification number): A0DJ32 SIN: DE 000A0DJ32 8 Investment strategy: Open-ended public real estate fund, which invests worldwide according to the principles of risk diversification and is considering ecological, economical and social aspects¹ Fund currency: Euro Fund launched on: June 1*, 2005 Ferm: Unlimited² From October 1** to September 30* Dividend distributions: Second Wednesday in January and July of each year Faxable portion of the distribution on January 9*, 2013 of 0.26 EUR: 100% for one share in private property Fund fees *: Annual asset management fee: Up to 1.5% p. a. (currently: 1% p. a.) of the average net asset value of the fund ancentive fee: Up to 0.1% p. a. of the net asset value of the fund at the end of the financial year, if the performance of the TMW Immobilien Weltfonds exceeds 6% according to the BVI method Acquisition, sales, construction, project management fee: Up to 2% of the purchase price or up to 2% of the building/conversion expenses (construction and construction soft costs, in project developments including property purchase price)			
Open-ended public real estate fund MKN (German security identification number): A0DJ32 SIN: DE 000A0DJ32 8 Open-ended public real estate fund, which invests worldwide according to the principles of risk diversification and is considering ecological, economical and social aspects¹ Fund currency: Euro Fund launched on: Unlimited² Financial year: From October 1st to September 30th Dividend distributions: Second Wednesday in January and July of each year Statable portion of the distribution on January 9th, 2013 of 0.26 EUR: Found fees 4: Aunual asset management fee: Up to 1.5% p. a. (currently: 1% p. a.) of the average net asset value of the fund at the end of the financial year, if the performance of the TMW Immobilien Weltfonds exceeds 6% according to the BVI method Acquisition, sales, construction, project management fee: Up to 2% of the purchase price or up to 2% of the building/conversion expenses (construction and construction soft costs, in project developments including property purchase price) Depository bank fee: Up to 0.025% p. a. of the net asset value of the fund plus VAT,	Name of the fund:	TMW Immobilien Weltfonds	
MKN (German security identification number): ADDJ32 SIN: DE 000ADDJ32 8 Open-ended public real estate fund, which invests worldwide according to the principles of risk diversification and is considering ecological, economical and social aspects¹ Fund currency: Fund launched on: Fund launched on: Form Cotober 1st to September 30st Form October	Investment company:		
SIN: DE 000A0DJ32 8 Open-ended public real estate fund, which invests worldwide according to the principles of risk diversification and is considering ecological, economical and social aspects¹ Fund currency: Euro Fund launched on: Unlimited² Financial year: From October 1st to September 30st From October 1st to	Fund type:	Open-ended public real estate fund	
Open-ended public real estate fund, which invests worldwide according to the principles of risk diversification and is considering ecological, economical and social aspects¹ Fund currency: Euro Fund launched on: Unlimited² Financial year: From October 1st to September 30th Second Wednesday in January and July of each year Faxable portion of the distribution on January 9th, 2013 of 0.26 EUR: 100% for one share in private property Fund fees t: Annual asset management fee: Up to 1.5% p. a. (currently: 1% p. a.) of the average net asset value of the fund at the end of the financial year, if the performance of the TMW Immobilien Weltfonds exceeds 6% according to the BVI method Acquisition, sales, construction, project management fee: Up to 2% of the purchase price or up to 2% of the building/conversion expenses (construction and construction soft costs, in project developments including property purchase price) Depository bank fee: Up to 0.025% p. a. of the net asset value of the fund plus VAT,	WKN (German security identification number):	A0DJ32	
principles of risk diversification and is considering ecological, economical and social aspects¹ Fund currency: Fund launched on: Unlimited² From October 1st to September 30th Dividend distributions: Second Wednesday in January and July of each year Faxable portion of the distribution on January 9th, 2013 of 0.26 EUR: Fund fees t: Annual asset management fee: Up to 1.5% p.a. (currently: 1% p.a.) of the average net asset value of the fund at the end of the financial year, if the performance of the TMW Immobilien Weltfonds exceeds 6% according to the BVI method Acquisition, sales, construction, project management fee: Up to 2% of the purchase price or up to 2% of the building/conversion expenses (construction and construction soft costs, in project developments including property purchase price) Depository bank fee: Up to 0.025% p. a. of the net asset value of the fund plus VAT,	ISIN:	DE 000A0DJ32 8	
Final launched on: June 1st, 2005 Ferm: Unlimited ² Financial year: From October 1st to September 30th Second Wednesday in January and July of each year Faxable portion of the distribution on January 9th, 2013 of 0.26 EUR: Total Expense Ratio (TER) ³ : 1.1% Fund fees 4: Annual asset management fee: Up to 1.5% p. a. (currently: 1% p. a.) of the average net asset value of the fund an each year, if the performance of the TMW Immobilien Weltfonds exceeds 6% according to the BVI method Acquisition, sales, construction, project management fee: Up to 2% of the purchase price or up to 2% of the building/conversion expenses (construction and construction soft costs, in project developments including property purchase price) Depository bank fee: Up to 0.025% p. a. of the net asset value of the fund plus VAT,	Investment strategy:	principles of risk diversification and is considering ecological, economical and	
Term: Unlimited ² From October 1st to September 30th Dividend distributions: Second Wednesday in January and July of each year Taxable portion of the distribution on January 9th, 2013 of 0.26 EUR: Total Expense Ratio (TER) ³ : 1.1% Tund fees 4: Annual asset management fee: Up to 1.5% p. a. (currently: 1% p. a.) of the average net asset value of the fund ancentive fee: Up to 0.1% p. a. of the net asset value of the fund at the end of the financial year, if the performance of the TMW Immobilien Weltfonds exceeds 6% according to the BVI method Acquisition, sales, construction, project management fee: Up to 2% of the purchase price or up to 2% of the building/conversion expenses (construction and construction soft costs, in project developments including property purchase price) Depository bank fee: Up to 0.025% p. a. of the net asset value of the fund plus VAT,	Fund currency:	Euro	
From October 1st to September 30th Dividend distributions: Second Wednesday in January and July of each year Taxable portion of the distribution on January 9th, 2013 of 0.26 EUR: 100% for one share in private property Total Expense Ratio (TER) 3: 1.1% Tund fees 4: Annual asset management fee: Up to 1.5% p. a. (currently: 1% p. a.) of the average net asset value of the fund ancentive fee: Up to 0.1% p. a. of the net asset value of the fund at the end of the financial year, if the performance of the TMW Immobilien Weltfonds exceeds 6% according to the BVI method Acquisition, sales, construction, project management fee: Up to 2% of the purchase price or up to 2% of the building/conversion expenses (construction and construction soft costs, in project developments including property purchase price) Depository bank fee: Up to 0.025% p. a. of the net asset value of the fund plus VAT,	Fund launched on:	June 1st, 2005	
Second Wednesday in January and July of each year Taxable portion of the distribution on January 9th, 2013 of 0.26 EUR: 100% for one share in private property Total Expense Ratio (TER)3: 1.1% Tund fees 4: Up to 1.5% p. a. (currently: 1% p. a.) of the average net asset value of the fund an one of the fund at the end of the financial year, if the performance of the TMW Immobilien Weltfonds exceeds 6% according to the BVI method Acquisition, sales, construction, project management fee: Up to 2% of the purchase price or up to 2% of the building/conversion expenses (construction and construction soft costs, in project developments including property purchase price) Depository bank fee: Up to 0.025% p. a. of the net asset value of the fund plus VAT,	Term:	Unlimited ²	
Taxable portion of the distribution on January 9th, 2013 of 0.26 EUR: 100% for one share in private property 1.1% 1.1	Financial year:	From October 1st to September 30th	
Total Expense Ratio (TER)3: 1.1% Fund fees 4: Annual asset management fee: Up to 1.5% p. a. (currently: 1% p. a.) of the average net asset value of the fund annual asset management fee: Up to 0.1% p. a. of the net asset value of the fund at the end of the financial year, if the performance of the TMW Immobilien Weltfonds exceeds 6% according to the BVI method Acquisition, sales, construction, project management fee: Up to 2% of the purchase price or up to 2% of the building/conversion expenses (construction and construction soft costs, in project developments including property purchase price) Depository bank fee: Up to 0.025% p. a. of the net asset value of the fund plus VAT,	Dividend distributions:	Second Wednesday in January and July of each year	
Annual asset management fee: Up to 1.5% p. a. (currently: 1% p. a.) of the average net asset value of the fund at the end of the financial year, if the performance of the TMW Immobilien Weltfonds exceeds 6% according to the BVI method Acquisition, sales, construction, project management fee: Up to 2% of the purchase price or up to 2% of the building/conversion expenses (construction and construction soft costs, in project developments including property purchase price) Depository bank fee: Up to 0.025% p. a. of the net asset value of the fund plus VAT,	Taxable portion of the distribution on January 9th, 2013 of 0.26 EUR:	R: 100% for one share in private property	
Annual asset management fee: Up to 1.5% p.a. (currently: 1% p.a.) of the average net asset value of the fund neentive fee: Up to 0.1% p.a. of the net asset value of the fund at the end of the financial year, if the performance of the TMW Immobilien Weltfonds exceeds 6% according to the BVI method Acquisition, sales, construction, project management fee: Up to 2% of the purchase price or up to 2% of the building/conversion expenses (construction and construction soft costs, in project developments including property purchase price) Depository bank fee: Up to 0.025% p.a. of the net asset value of the fund plus VAT,	Total Expense Ratio (TER) ³ :	1.1%	
Up to 0.1% p. a. of the net asset value of the fund at the end of the financial year, if the performance of the TMW Immobilien Weltfonds exceeds 6% according to the BVI method Acquisition, sales, construction, project management fee: Up to 2% of the purchase price or up to 2% of the building/conversion expenses (construction and construction soft costs, in project developments including property purchase price) Depository bank fee: Up to 0.025% p. a. of the net asset value of the fund at the end of the financial year, if the performance of the TMW Immobilien Weltfonds exceeds 6% according to the BVI method Up to 2% of the purchase price or up to 2% of the building/conversion expenses (construction and construction soft costs, in project developments including property purchase price)	Fund fees 4:		
year, if the performance of the TMW Immobilien Weltfonds exceeds 6% according to the BVI method Acquisition, sales, construction, project management fee: Up to 2% of the purchase price or up to 2% of the building/conversion expenses (construction and construction soft costs, in project developments including property purchase price) Depository bank fee: Up to 0.025% p. a. of the net asset value of the fund plus VAT,	Annual asset management fee:	Up to 1.5% p. a. (currently: 1% p. a.) of the average net asset value of the fund	
expenses (construction and construction soft costs, in project developments including property purchase price) Depository bank fee: Up to 0.025% p.a. of the net asset value of the fund plus VAT,	Incentive fee:	year, if the performance of the TMW Immobilien Weltfonds exceeds 6%	
	Acquisition, sales, construction, project management fee:	expenses (construction and construction soft costs, in project developments	
	Depository bank fee:		

Portfolio Information as of: March 31st, 2014

Total and the state of the desired from the state of the	070 000 000 FLID
Total property assets (including investments in real estate companies):	379,020,000 EUR
Total bank loans:	46,192,758 EUR
Loan to value ratio (based on fair market values):	12.2 %
Investment ratio (gross asset value to net asset value ratio):	111.7 %
Occupancy as of December 317, 2013:	70.2 %

- 1) In view of the liquidation of the separate asset no new investments will be done
- 2) Separate asset is in liquidation
- 3) The TER is calculated by dividing the total costs of the fund by the fund's average net asset value within the financial year and is denoted as a percentage as of September 30°, 2013. Total costs include asset management fees, depository bank fees and other expenses pursuant to § 13 par. 5 BVB and exclude transaction costs.
- 4) Fees to be paid by the Fund to the investment company and to the depository bank.

The information in this fact sheet was compiled diligently and to the best of our knowledge. However, no liability is accepted for errors or omissions. The official sales prospectus and the annual report are the only legally binding documents for the purchase of fund units.

The performance was calculated based on the repurchase price and the re-investment of distributions. Previous performance is no guarantee for future performance. All calculations were done in Euros. Please note this brochure is only for advertising purposes.

SLIBSCRIPTION FOR FLIBOPEAN RESIDENTS ONLY



TMW Immobilien Weltfonds

Assets of the TMW Immobilien Weltfonds as of: March 31st, 2014

Totals in this table are displayed in Euros 000's	Total	Total
	International	
Properties (residential, commercial, mixed-use properties):	204,690	325,670
Properties under construction:	0	0
Undeveloped land:	0	0
Investments in real estate companies:	4,167	4,167
deposits:		89,845
Less funds tied up:		- 85,485
= Liquidity, liquidity ratio: 1.10%		4,360
Other assets:		13,621
Net asset value of the fund at the end of the reporting period:		394,626

Issue Price and Repurchase Price as of: March 31st, 2014

Issue price:	27.43 EUR
Unit value/repurchase price:	26.12 EUR
Unit profits:	- 30.82 %
Real estate profits:	- 53.15 %
Interim profits:	0.02 EUR
Net asset value of the fund:	394,626,376.95 EUR
Shares issued:	15,106,111 units

Performance (BVI method)

Since launch of fund on June 1st, 2005: -31.7 %		
Since liquidation on May 31st, 2011:		-43.0 %
12 months	(03/31/2013-03/31/2014):	- 15.2 %
6 months	(09/30/2013-03/31/2014):	- 1.7 %
3 months	(12/31/2013 – 03/31/2014):	- 2,9 %
1 month	(02/28/2014 – 03/31/2014):	- 0.2 %
Current calendar year	(12/31/2013-03/31/2014):	- 2.9 %

Dispositions since dissolution decision on May 31st, 2011

Property		Closing	Sales price	Transaction costs	Revenues	Last appraised value
L'Avancée A, Paris	(in m EUR)	10/2011	19.65	1.32	18.33	17.56
112 Street, Edmonton	(in m CAD)	10/2011	49.25	4.52	44.73	46.45
Felix de Amesti, Chile	(in m UF)	02/2012	2.14	0.22	1.92	1.80
85 Fleet Street, Great Britain	(in m GBP)	04/2012	70.00	3.37	66.63	68.09
Orbital Sciences Campus, USA	(in m USD)	11/2012	85.60	* 0.67	84.93	90.50
L'Avancée A, Paris	(in m EUR)	12/2012	15.18	** 0.27	14.91	15.75
Colonos Plaza, Buenos Aires	(in m USD)	12/2012	40.30	*** 0.34	39.96	64.24
Jingumae, Japan	(in bn JPY)	01/2013	1.45	0.04	1.41	1.61
Rolling Acres Plaza, USA	(in m USD)	04/2013	31.79	0.69	31.10	30.60
Arte Fabrik, Germany	(in m EUR)	05/2013	39.66	0.46	39.20	41.00
Karlstraße, Germany	(in m EUR)	06/2013	45.20	0.80	44.40	43.30
Tour Vista, France	(in m EUR)	07/2013	87.00	0.55	86.45	98.50
Emerald, Finnland	(in m EUR)	08/2013	12.00	0.53	11.47	25.21
Raben Logistic Portfolio, Poland	(in m EUR)	09/2013	23.35	**** 2.78	20.57	28.80
Yamashia-cho, Japan	(in bn JPY)	09/2013	3.80	0.11	3.69	4.65
Hotel am Hofgarten, Germany	(in m EUR)	11/2013	35.92	0.56	35.36	36.72
Espace & Explorer, Portugal	(in m EUR)	12/2013	26.92	0.42	26.50	29.33

As of June 1, 2011 no disposition fee will be accrued if the sales price of the asset is less than the appraised value of the asset per May 31,

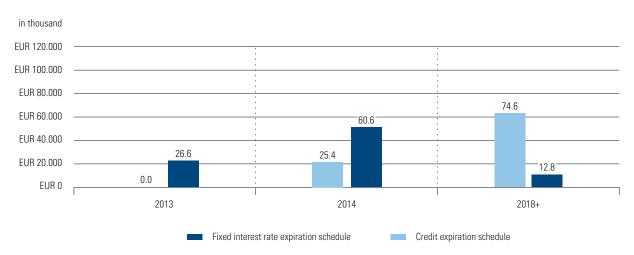


^{*} not included are prepayment penalties of 13 mill. USD for the current loans as well as non-amortized costs for the extension of the rental not included are prepayment penalties of 13 mill. USD for the current loans as well as non-amortiz contract of 5.5 mill. USD.
 ** not included are costs for rental guarantee and settlements.
 *** additional transactions costs of 570,000 USD have already been deducted from the sales price.
 **** including prepayment penalties of ca. 2 mill. EUR

TMW Immobilien Weltfonds as of December 31st, 2013

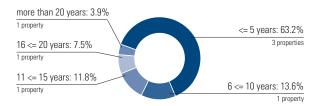
Fixed interest rate and credit expiration schedule

as percentage of credit volume 2,3



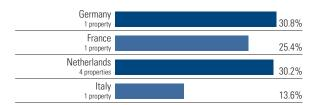
Commercial Age Structure of Fund Properties

including investments in real estate companies (based on fair market values)



Country Allocation of Fund Properties

including investments in real estate companies (based on fair market values)³



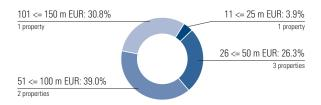
Sector Allocation of Fund Properties

including investments in real estate companies (based on annual net rental income)



Asset Size of Fund Properties

including investments in real estate companies (based on fair market values)





¹⁾ Charts are updated on a three-month basis. Investments in real estate companies are included based on the pro rata share held by the Fund.

²⁾ Total credit volume 84.449 M EUR per above mentionned date

³⁾ not 100% due to rounding difference

TMW Immobilien Weltfonds as of December 31st, 20131

Vacancy overview of the TMW Immobilien Weltfonds properties

(Based on annual gross rental income ;in%; fully leased properties are not included in this overview)

Property Name	Vacancy rate property	Vacancy rate of total Weltfonds vacancy
Eastview - Porte de Bagnolet	100.0	22.0
Crystal Tower	1.6	0.3
Koningshof	43.5	2.3
Centro Meridiana	5.9	1.0
Sumatrakontor	22.0	4.2
Total Weltfonds Vacancy		29.8

Industry structure of the top three tenants² of all TMW Immobilien Weltfonds properties

Branch	in %
authorities, organizations and institutions of education	29.0
legal and tax advisory	26.5
media and entertainment	20.7
construction (real estate)	4.0
retail and consumer products	3.1
credit institutions and financial services	2.1
technlogy and software	1.6
telecommunication and supply	0.8
other branches	12.3

Roll-over-schedule (based on annual net rental income) Occupancy: 70.2%³

unlimited	3.1%
2013	2.2%
2014	22.2%
2015	26.4%
2016	5.7%
2017	4.6%
2018	3.5%
2019	1.2%
2020	4.9%
2021	14.0%
2022	9.4%
2023 +	2.8%

Information concerning repayments

In the course of the liquidation of the TMW Immobilien Weltfonds, beginning in January 2012 the investors will receive semi-annual repayment installments of any sales proceed amounts over and above amounts required for operating expenses, reimbursements of loans, guarantees or such other expenses which the Fund has to bear.

Please visit our website www.weltfonds.de for any further information.



¹⁾ Charts are updated on a three-month basis. Investments in real estate companies are included based on the pro rata share held by the Fund

²⁾ The rental income of the top three tenants (per property) corresponds to 70.7% of the annual net rental income of the TMW Immobilien Weltfonds.

³⁾ Based on annual gross rental income.